


Renewable Energy Resources – an Overview Part II



Y. Baghzouz Professor of Electrical Engineering

Electricity production from renewables

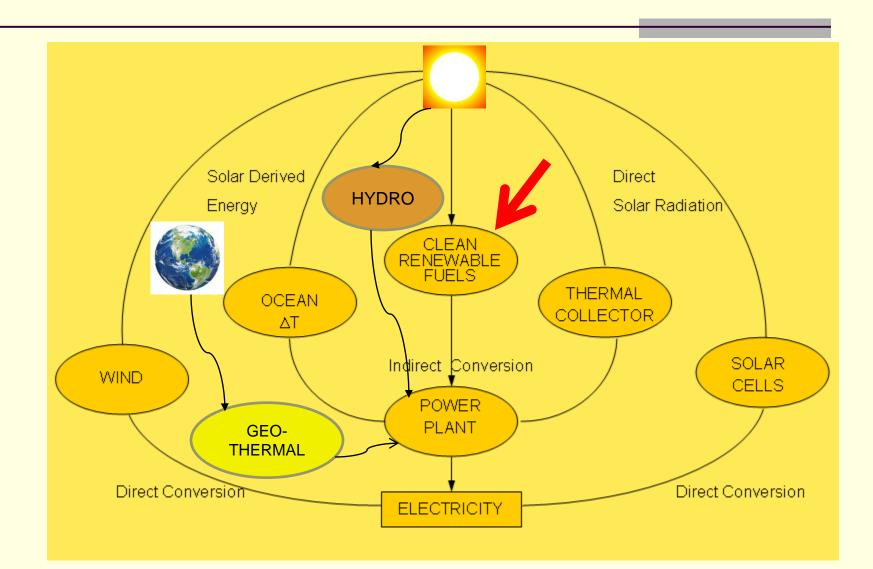

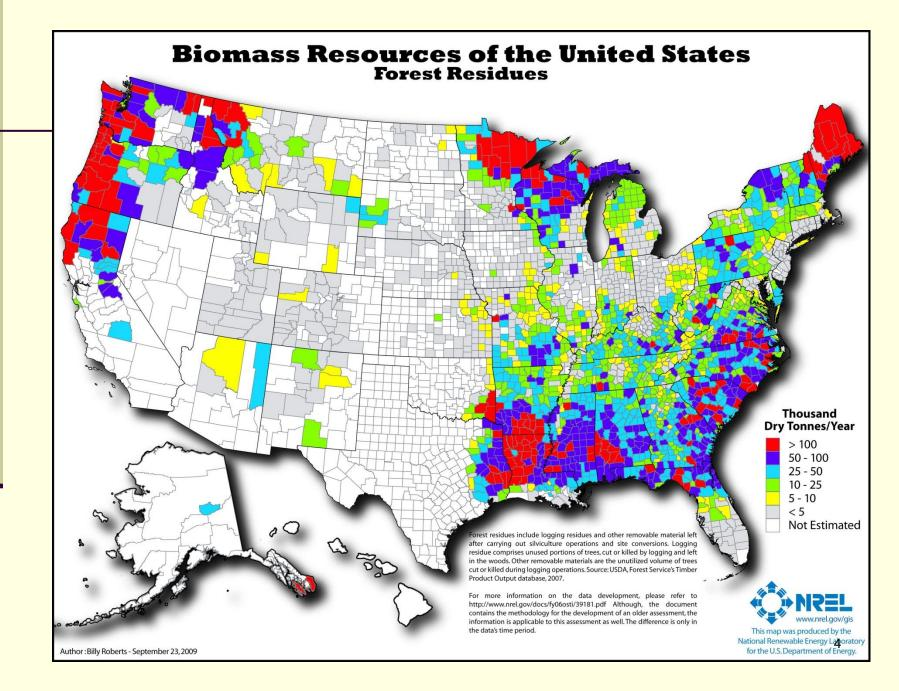


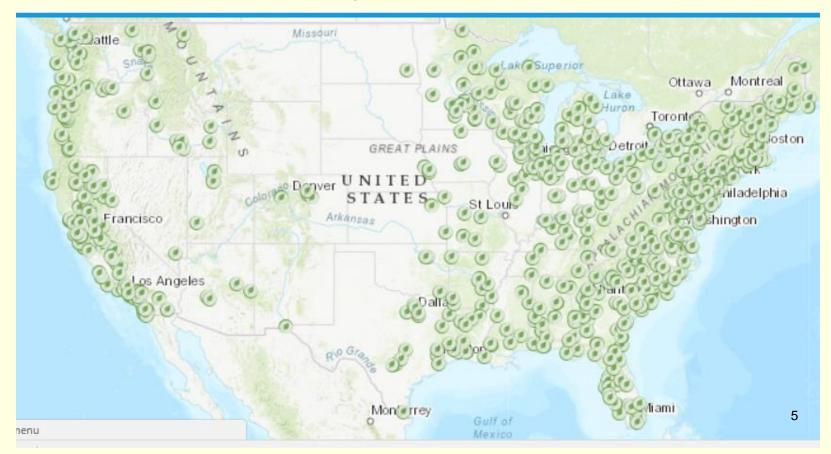
Diagram of a biomass power plant



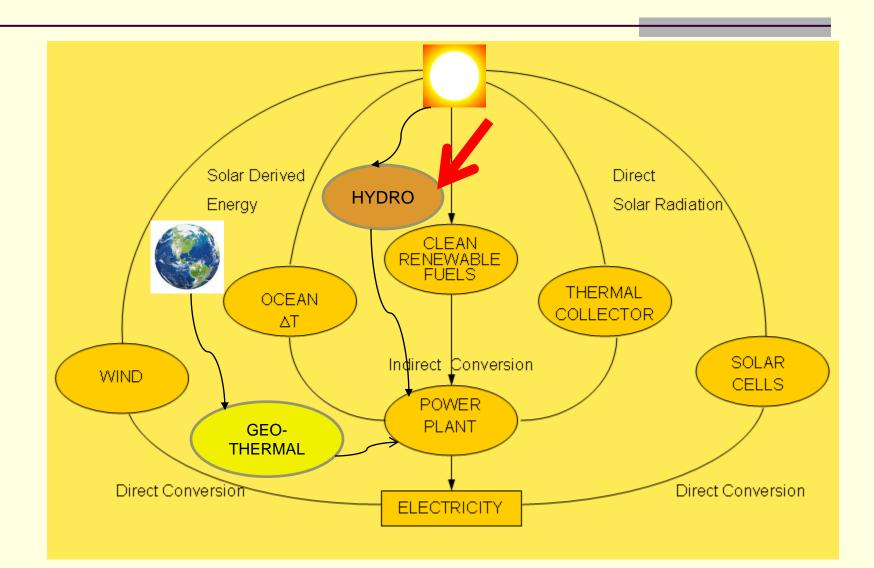


Biomass Plants

Share of Total Energy Production: 1.5% https://www.eia.gov/state/maps.php



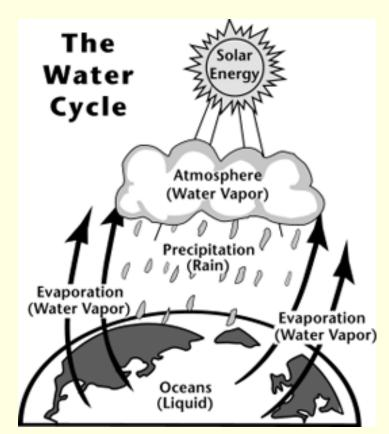
Electricity production from renewables



Hydropower

Hydropower relies on the water cycle. Herein:

- Solar energy heats water on the ocean surface, causing it to evaporate.
- This water vapor condenses into clouds and falls back onto the surface as precipitation (rain, snow, etc.).
- The water flows through rivers back into the oceans, where it can evaporate and begin the cycle over again



Hydropower 101: See Video Links Below

http://energy.gov/eere/videos/energy-101hydroelectric-power

Power of a hydro power generator

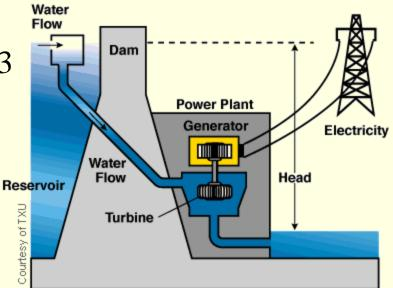
Ideal case:

 $P = 9.81QH_{G}$

When friction losses in the penstock and in the turbine-generator:

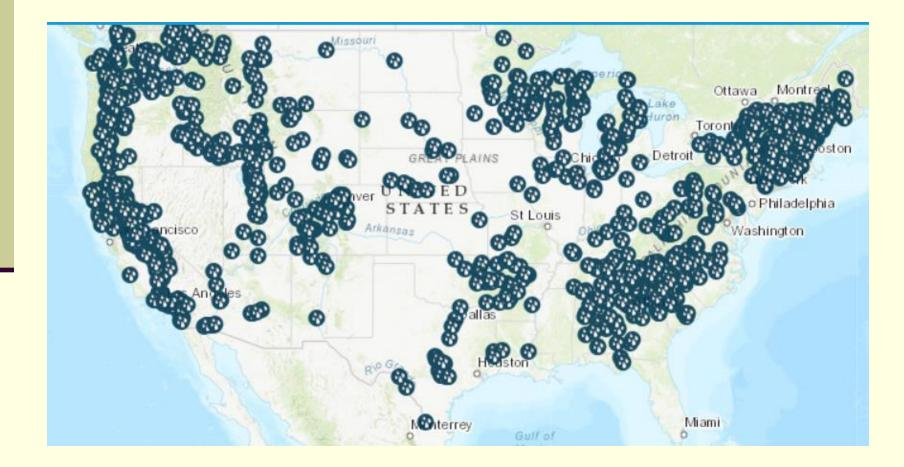
 $P = 9.81 \eta Q H_N = \eta Q (gpm) H_N (ft) / 5.3$

- P: Power (W)
- Q: flow rate (m³/sec)
- H_G: gross head (m)
- η: turbine-generator efficiency
- H_N: net head (m) (= gross head head loss). Head loss depends on the type of pipe material, diameter, flow rate, and length.



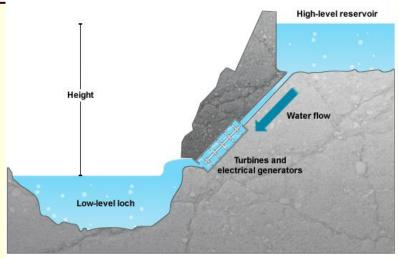
Locate hydro power plants in the US

https://www.eia.gov/state/maps.php



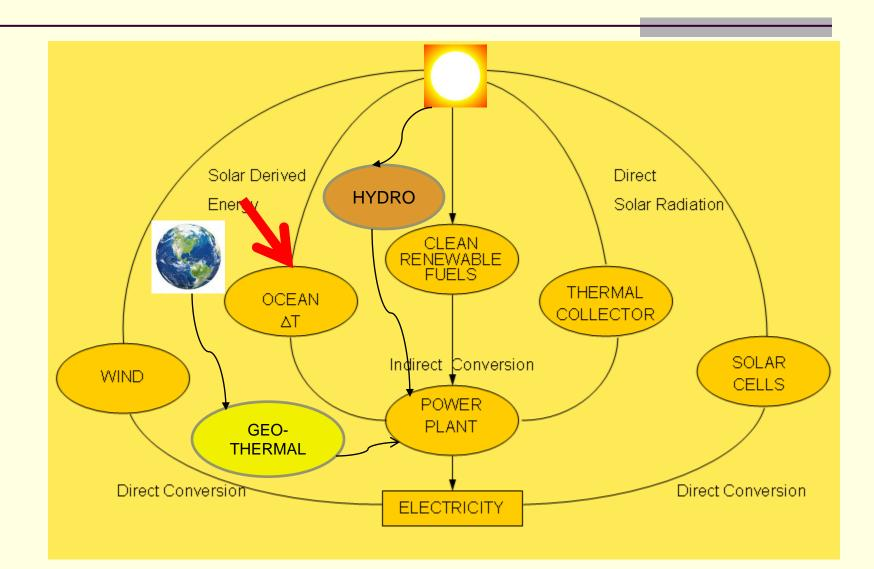
Pumped-Storage Hydro

- Used in bulk power storage applications where water is pumped up at night and released during the day.
- Locate pumped hydro storage systems in the US.
 - https://www.eia.gov/state/maps.php







Electricity production from renewables



Ocean Power

Energy can be extracted from the power of the waves, from the tide, or from ocean currents





Marine and Hydrokinetic Energy 101: See Video Link Below

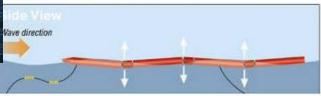
http://energy.gov/eere/videos/energy-101marine-and-hydrokinetic-energy

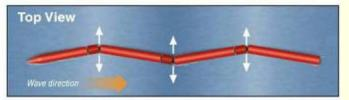
4 Ways to Harness Power from Ocean Waves: attenuators, terminators, point absorbers, and overlapping devices

Attenuators: multi-segment floating structures oriented parallel to the direction of the waves. The differing heights of waves along the length of the device causes flexing where the segments connect. This motion is resisted by hydraulic rams which in turn drive electrical generators.




Source: Pelamis Wave Power





Ocean Power - Waves

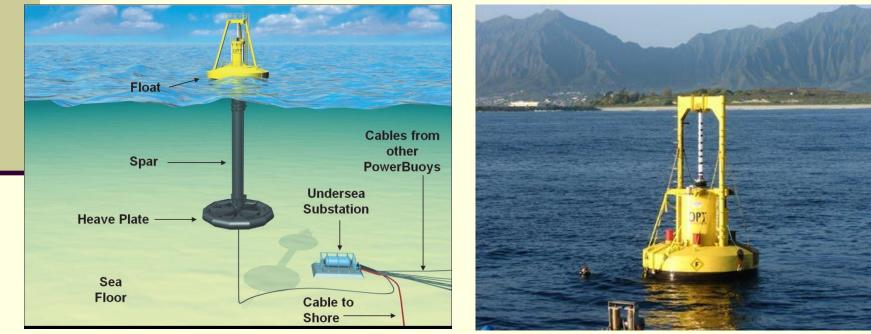
• Oscillating water column is a form of terminator in which water enters through a subsurface opening into a chamber with air trapped above it. The wave action causes the captured water column to move up and down like a piston to force the air though an opening connected to a turbine



Source: Oceanlinx, Australia

Ocean Power - Waves


A point absorber is a floating structure with components that move relative to each other due to wave action (e.g., a floating buoy inside a fixed cylinder). The relative motion is used to drive electromechanical or hydraulic energy converters.



Source: Ocean Power Technologies

Ocean Power - Waves

An overtopping device has reservoirs that are filled by incoming waves to levels above the average surrounding ocean. Gravity causes it to fall back toward the ocean surface. The energy of the falling water is used to turn hydro turbines.



Source: Wave Dragon, Danmark

Ocean Cower - Currents

- Ocean currents flow in complex patterns affected by the wind, water salinity and temperature, topography of the ocean floor, and gravitational forces exerted by the moon and sun.
- While ocean currents move slowly relative to typical wind speeds, they carry a great deal of energy because of the density of water (837 times denser than air). P = (1/2)pAv³
- Many industrialized countries are pursuing ocean current energy. Technical challenges include prevention of marine growth buildup, and corrosion resistance.

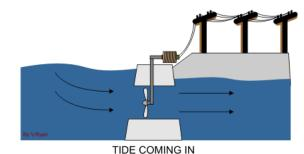


Ocean current power station in Northern Ireland (1.2 MW)


Ocean power - Tide

- The tides are the result of the gravitational attraction between the earth and the moon as well as the earth and sun. The strength of the tide is greatly dependent on the earthmoon system.
 - Depending on the location and time of year, one can experience two equal tidal cycles (semidiurnal), on tidal cycle (diurnal) or two unequal tidal cycles (mixed tide).
 - Enormous volumes of water rise and fall with the tides each day, and many coastal areas can take advantage of this free energy.

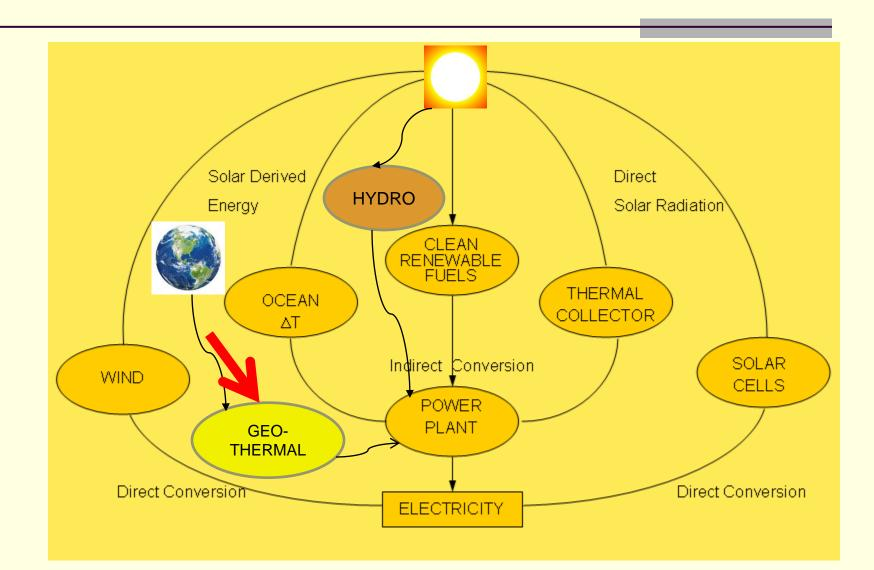
Tidal power plant in Brittany, France (240 MW)



This tidal electricity generation works as the tide comes in and again when it goes out. The turbines are driven by the power of the sea in both directions.



Electricity production from renewables




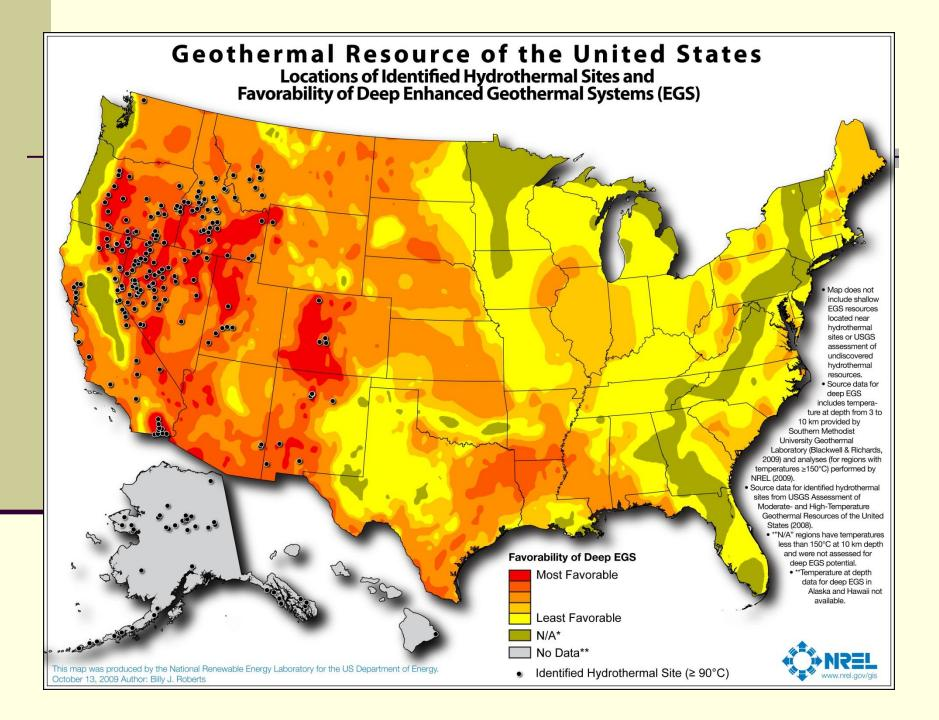
Geothermal Energy 101: See Video Link Blow

http://energy.gov/eere/videos/energy-101geothermal-energy

Geothermal

- Dry steam plants use steam piped directly from a geothermal reservoir to turn the generator turbines. The first geothermal power plant was built in 1904 in Tuscany, Italy.
 - Flash steam plants take highpressure hot water from deep inside the Earth and convert it to steam to drive the generator turbines. When the steam cools, it condenses to water and is injected back into the ground to be used over and over again.

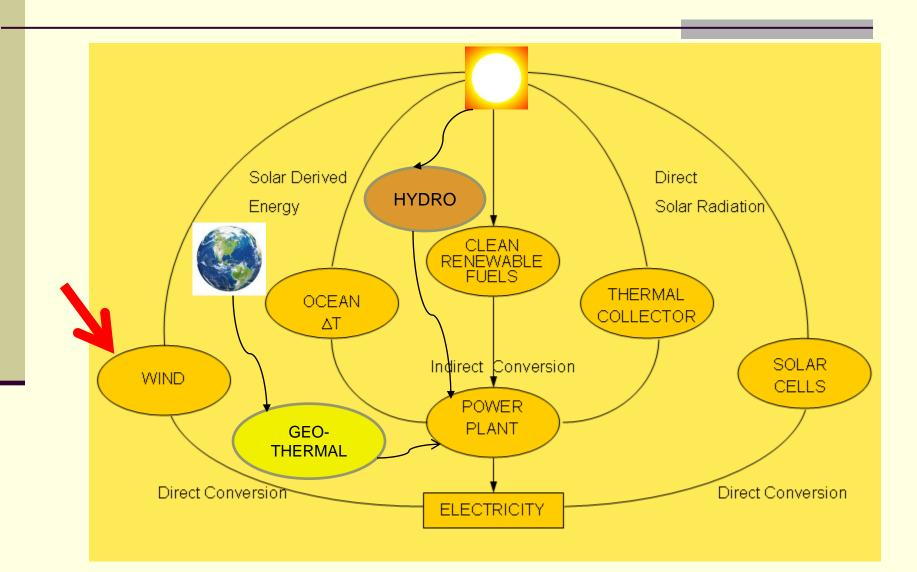




Locate geothermal power plants in the US

https://www.eia.gov/state/maps.php

Electricity production from renewables



Wind Power ... Inland and Offshore





Wind Energy 101: See Video Link Below

http://energy.gov/eere/videos/energy-101wind-turbines-2014-update

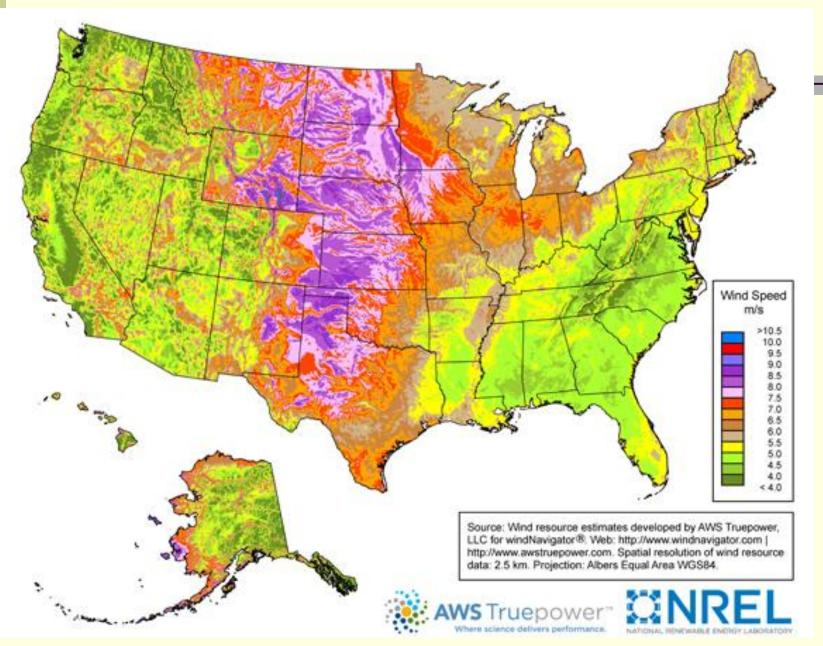
Largest wind turbine generator to date:

- Manufacturer: Vestas
- Rated power: 9.5 MW,
- Rotor diameter: 164m.





US Wind Resource Map



Locate wind energy plants in the US

https://www.eia.gov/state/maps.php

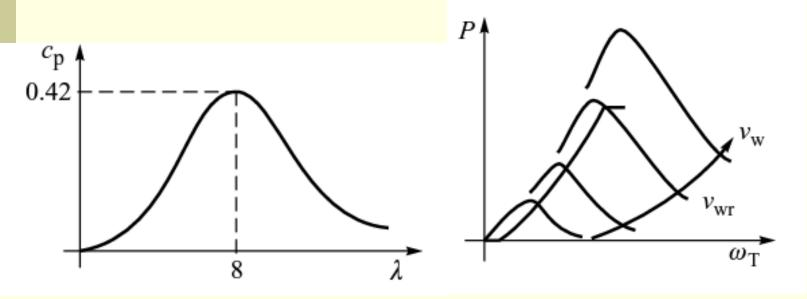
Wind and Turbine Power

- Power of the wind: $P_w = (1/2)\rho A v_w^3$
- Where ρ is the air density, A is turbine sweep area, and v_w is the wind speed.
- Power extracted by the turbine: $P_t = c_p P_w$ where c_p is the turbine performance coefficient.
- The theoretical maximum value of c_p (derived from the conservation of mass and energy) is $16/27 \approx 60\%$.
- In practice c_p is less than the above value and its varies with the tip speed ratio: $\lambda = \omega r/v_w$

where ω is the rotor speed r is the rotor radius and v_w is the wind speed.

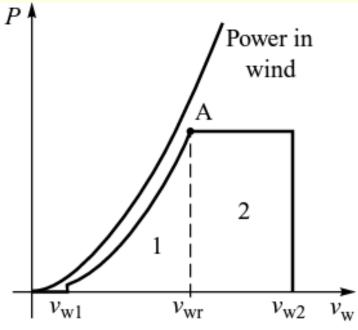
Turbine Power

- A typical c_p λ curve is shown below and is unique to a particular turbine design. Modern wind turbine design can reach 70-80% of the theoretical limit.
- To extract maximum power, the turbine must be operated at the peak of the curve (*peak power tracking*).
- For a given wind speed v_w and the c_p λ characteristics, the turbine power can be calculated as a function of shaft speed.



Turbine Power

- For a given turbine c_p , the turbine power can be graphed as a function of the wind speed as shown below.
- The figure shows the cut-in speed (around 3-4 m/s), rated speed (around 12.5 m/s), and shut down speed (around 25 m/s).
- Turbines are typically designed to withstand wind speeds of up to 50 m/s (180 km/hr)



Average Power in the Wind

The average power in the wind is proportional to the average of the cube of the wind velocity, **not** the cube of the average wind speed.

$$P_{avg} = (\frac{1}{2}\rho Av^3)_{avg} = \frac{1}{2}\rho A(v^3)_{avg} \neq \frac{1}{2}\rho A(v_{avg})^3$$

Example: Calculate the cube of the average value and the average of the cube of the wind velocity if

 $v(t) = V_M |\sin t|$

Ans:
$$(v_{avg})^3 = \frac{8}{\pi^3} V_M^3 \approx 0.26 V_M^3$$
, $(v^3)_{avg} = \frac{4}{3\pi} V_M^3 \approx 0.42 V_M^3$

End of Part II

Homework Assignment.

- 8.1 Note: Entropy change: ΔS(source)=QH/TH, and ΔS(sink)=QC/TC
- 8.2 Note: flow rate m= QH/ρcΔT where QH is the thermal input, c is the specific heat, and ρ is density
- 8.3
- 8.6
- 8.7
- 8.10
- 8.11 (skips questions e and f)